


Keysight Technologies

E5100A Network Analyzer

10 kHz to 180 MHz/300 MHz



Technical Overview

Discontinued Product Information – For Support Reference Only –

Information herein, may refer to products/services no longer supported. We regret any inconvenience caused by obsolete information. For the latest information on Keysight Technologies, Inc. test and measurement products go to: www.keysight.com/find/products

In the US, call Keysight at 1-800-829-4444
(any weekday between 8am–5pm in any U.S. time zone)

World-wide Keysight sales office contact information is available at:
www.keysight.com/find/contactus

Fastest analyzer
improves production
capability and reduces
costs.



Unlocking Measurement Insights

The Keysight Technologies, Inc. E5100A network analyzer is most appropriately employed on production lines of electronic component manufacturers. They are especially well suited for crystal and ceramic resonator or filter manufacturers. These analyzers improve production line productivity with fast measurement speed, fast waveform analysis commands, and a highspeed processor. They provide faster measurements with lower fluctuations because of their low-noise performance and fine-resolution IFBW.

The E5100A (10 kHz to 180/300 MHz) is a versatile and affordable network analyzer with many functions and options to fit your particular needs with a minimal investment. You can choose the 300 MHz version or the low-priced 180 MHz version.

Major specifications of the E5100A

Frequency range: 10 kHz – 180 MHz/300 MHz

Power (One RF OUT): –48 dBm to +22 dBm (option), –9 dBm to +11 dBm (standard)

Measurement parameters: Gain (Amplitude Ratio), Phase, Group-Delay, Amplitude, Gain-Phase, Gain-Delay

IFBW: 10 Hz – 30 kHz (1, 1.5, 2, 3, 4, 5, 8 steps)

Dynamic range: 120 dB (1FBW = 1 kHz)

Dynamic accuracy: ± 0.05 dB, ± 0.3 degrees

Measurement speed: 0.04 ms/point (IFBW = 30 kHz, Ramp-sweep)

Display: 6.5-inch (diag.) color LCD

Programming: Instrument BASIC

Mass storage: FDD and internal non-volatile memory

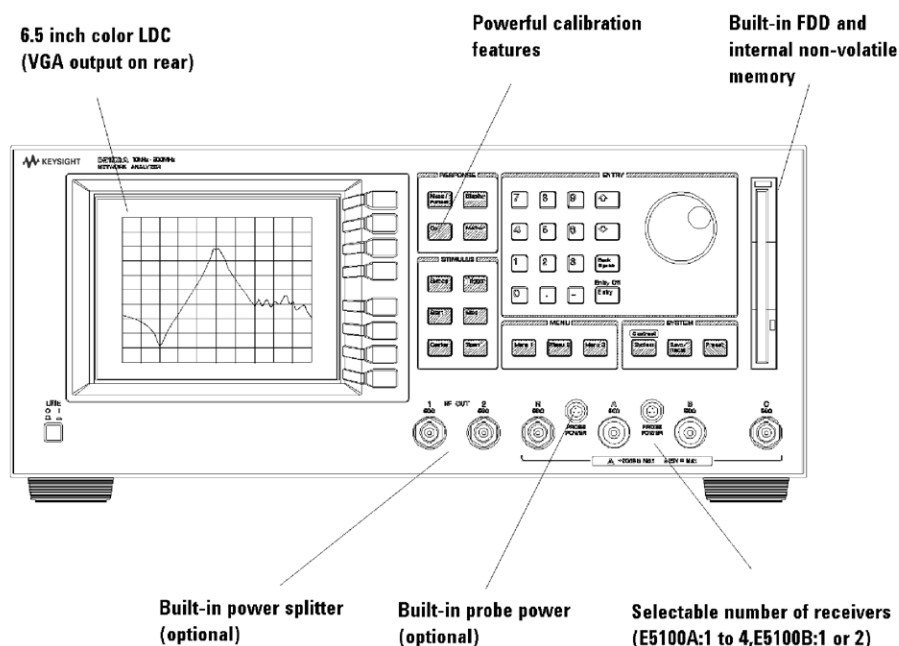


Figure 1. The E5100A analyzers offer 0.4 ms/point measurement speed.

The E5100A adds value to resonator and filter production lines

0.04 ms/point measurement speed

This fast speed increases throughput and reduces testing costs.

Ramp sweep and step sweep

Ramp sweep provides fast measurements without dead-time between points. Step sweep improves accuracy and stability because the analyzer pauses for signal output and receiver settling before making a measurement.

Fine-resolution IFBW

Seven IFBW choices per decade provide the best compromise between measurement time and data stability.

Stable measurements

The low-noise design of the Keysight E5100A allows a 120 dB dynamic range and makes possible low-noise measurements. You get more stable data at wider IFBW settings.

Fast processing

A fast CPU shortens processing time and improves the total throughput. Waveform analysis commands and Instrument BASIC run even faster.

Options add capabilities

Selectable number of receivers The number of receivers on the E5100A can be tailored to your needs so that the best instrument configuration can be chosen for each production line. The E5100A 300 MHz version can have up to 4 receivers; the E5100A 180 MHz version can have up to 3 receivers.

Selectable source output

You can choose single, dual (builtin power splitter), or switched sources outputs.

50 Ω /1 M Ω switchable input impedance

Input impedance of receivers A and B can be changed to 50 Ω /1 M Ω , switchable. 50 Ω fixed configuration is also available.

Supports active probes

Probe power sockets are installed on the front panel. Input connectors on receivers A and B can be changed to type-N for connecting active probes. (Standard is BNC.)

Optical-isolated parallel I/O

A TTL-level parallel interface is standard for interfacing with autohandlers. For noise immunity, an optical-isolated, open-collector parallel I/O is available.

Small-sized, lightweight

Shorter depth

The E5100A's short depth (425 mm) allows a larger work area in front of the instrument.

Lightweight

Weighing just 12 kg (typical), the analyzers are easy to move when production line layouts change.

Note: For detailed specifications refer to the E5100A datasheet (publication number 6.5 inch color LDC 5966-2888E).

Other features

PC-compatible external keyboard and external CRT

The external DIN keyboard and the external display output (VGA) are compatible with popular personal computers.

2-mode DOS floppy disk drive

The built-in FDD supports 2 modes: 720 kbyte (2DD), and 1.44 Mbyte (2HD) DOS formats.

The E5100A—a great fit for productions line final tests

During final tests, both precision and high-speed are required for better yield and better productivity. The Keysight E5100A makes high-quality, high-speed tests with its fine IFBW resolution and lownoise circuitry. Its convenient analysis and processing functions improve the productivity of finaltest processes.

Low-cost 180 MHz version

The E5100A 180 MHz version is the economical solution for lower frequency applications. The test frequency range is 10 kHz to 180 MHz. It provides the same measurement performance and measurement speed as the 300 MHz version with lower prices.

Table 1. Comparison of E5100A versions

	E5100A 300 MHz version	E5100A 180 MHz version
Test frequency	10 kHz to 300 MHz	10 kHz to 180 kHz
Number of receivers	2 to 4 E5100A-200 E5100A-300 E5100A-400	2 to 3 E5100A-218 E5100A-318
Measurement points	2 to 1601	2 to 1601
List sweep	Yes	Yes
Dynamic range	120 dB	120 dB
Phase tracking DLD function	Yes (E5100A-023)	Yes (E5100A-823)
Evapolation monitor function	Yes (E5100A-022)	No

Resonator tests

High-speed evaluation using waveform analysis commands

The waveform analysis commands of the E5100A perform accurate parameter extraction in a very short time. For example, a single command simultaneously extracts resonant frequency and impedance. The analyzer also has other commands for complex tests of resonators, such as equivalent circuit analysis, peak-search, rippleanalysis, etc. (see Figure 2).

Phase Tracking function improves throughput of DLD measurement

The E5100A network analyzer with Opt.E5100A-823 and E5100A-023 is a good solution for measuring the drive level dependency (DLD) of crystals. This option provides a very quick measurement because it measures only the resonant frequency (Fr) and the resonant impedance (CI) as it sweeps the drive level (see Figure 4).

Note: The frequency type of the E5100A (180 MHz or 300 MHz) is selected by specifying the receiver options.

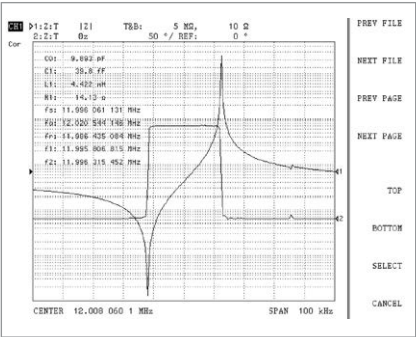


Figure 2. Example of equivalent circuit analysis of a resonator

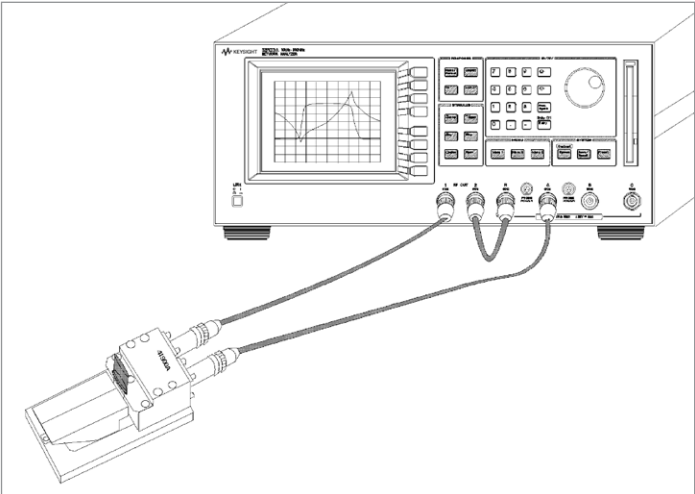


Figure 3. Crystal resonator test with a PI network

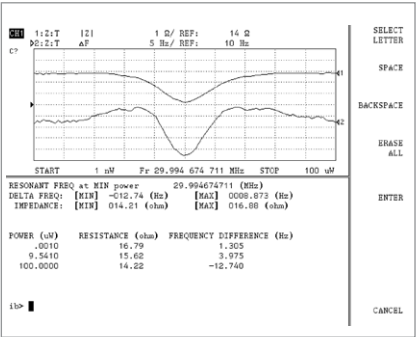


Figure 4. Example of DLD measurement using Opt. E5100A-823 and E5100A-023 phase tracking function

For crystal resonator tests with a PI network

The E5100A supports high-frequency crystal resonator tests using the 41900A/41901A PI network fixture. The E5100A with Opt. E5100A-618 and E5100A-600 has dual source output ports with different power levels. RF OUT-1 provides higher power for the receiver port A and RF OUT-2 provides lower power for the receiver port R. This capability allows the E5100A to apply a 1-mW drive level (when CI is 25 Ω) even when the PI network test fixture with large attenuation is used. In addition, it is not necessary to connect an external attenuator to the receiver port R.

Accuracy can be increased by eliminating residual impedance and stray admittance around the fixture using the transmission threeterm calibration of the E5100A and the furnished calibration kits of the 41900A/41901A. Resonator tests with load capacitors can also be performed with the 41900A/41901A's load capacitor adapter kit.

[Watt] and [Amp] are available to set output power

The drive level of crystal resonators is normally defined as power [Watt] or current [Amp]. The E5100A has a convenient function to set the drive level in Watts or Amperes with nominal crystal impedance. No calculator is needed to convert dBm to Watt or Ampere.

For filter tests

Effective filter tests using list sweep

The Keysight E5100A's list sweep capability reduces sweep time on filters. The test frequency range of filters varies depending on the rejection band, the pass band, and the user's specifications. The list sweep capability operates over various frequency ranges. The sweep frequency range is separated into segments, each of which can have an independent frequency range, number of sweep points, IFBW, and power level settings. By using list sweep, separate frequency bands can be measured in one sweep, or a different IFBW can be set for pass band and rejection band. Wide dynamic range measurements can be completed less time.

Efficient spurious detection

When detecting high-Q spurs, narrow-span sweeps are necessary after wide-span sweeps, but changing the span degrades the test throughput. The E5100A's short setup changing time improves test efficiency (see Figure 6).

Quick and easy filter parameter extraction

The E5100A can analyze data quickly using the built-in waveform analysis commands. These commands provide parameters within the pass band (such as insertion loss, 3 dB bandwidth) or parameters within the rejection band. Many commands for analyzing pass-band ripple or groupdelay time are also available (see Figure 7).

Improving filter adjustment productivity

When manually adjusting filters, the E5100A's quick display of the filter response (waveform) and pass/fail results improve productivity. An external VGA monitor can be connected to the analyzer for an even larger display that reduces operator fatigue.

For in-process testing of filters and resonators

For blank crystal tests

The demand for higher-frequency crystal components is growing, which means blank crystals are thinner. When an oscillator and a frequency counter are used to test these higher-frequency crystals, the results aren't accurate. The E5100A's fast measurement speed of 0.04 ms/pt and fast waveform analysis commands improves crystal test productivity.

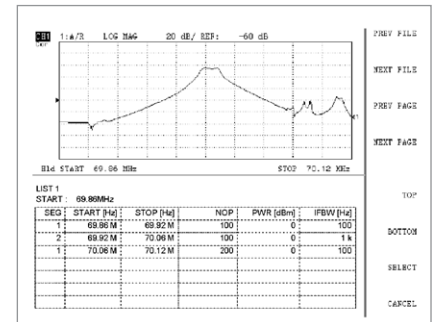


Figure 5. Example of list sweep for filter test

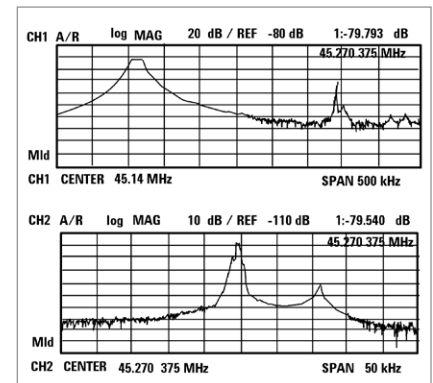


Figure 6. Spurious measurement results (top: wide span, bottom: narrower span)

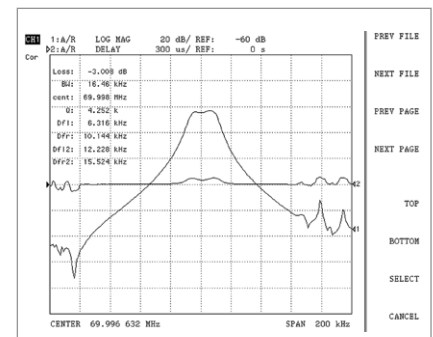


Figure 7. Built-in waveform analysis

For vacuum evaporation testing (frequency adjustment) of crystals

The E5100A is an ideal process monitoring tool for the vacuum evaporation process of crystal resonators and filters. It outputs information necessary to control the process in a real-time manner, so evaporation chamber throughput and adjustment accuracy can be improved. Option E5100A-022, the evaporation monitoring function, is a good solution for adjustment of crystal resonators.

For other applications

Incoming inspection

The Keysight E5100A can be used for incoming inspection of filters and resonators. When inspecting many kinds of devices, the built-in floppy disk drive and non-volatile memory are useful for saving and recalling test conditions, calibration data, and test data.

Adjustments of active components and electronic circuits

The E5100A's fast sweep allows rapid adjustments of filter circuitry or active devices such as amplifiers or modulators.

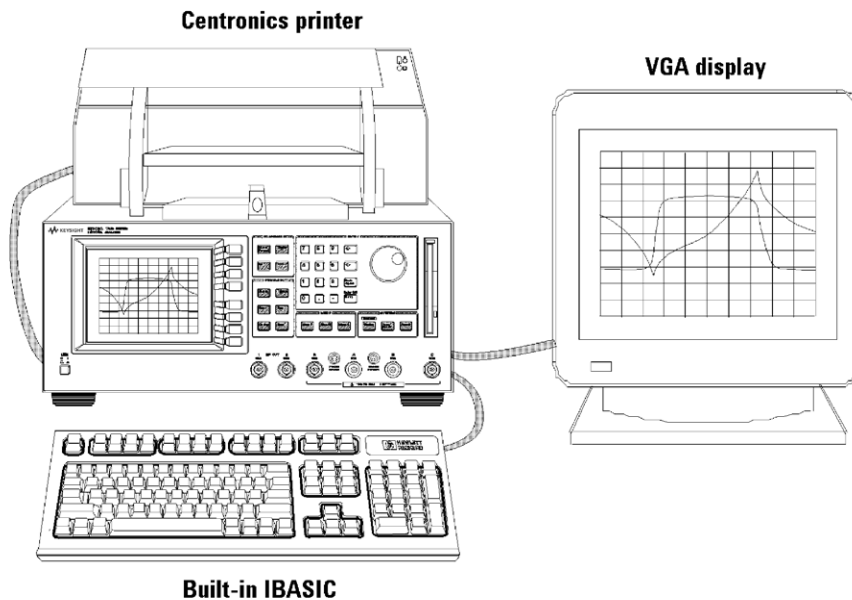


Figure 8. An external monitor can be used to reduce operator eye strain and fatigue.

Ordering Information

Keysight E5100A network analyzer

Furnished accessory

Power cable

Configuration guide

Choose option group <A> or , depending on your measurement needs. Then choose the appropriate options within the chosen group. Lastly, choose the appropriate options from the option group <C>.

- ☐ Choose ONE and ONLY one (Options are mutually exclusive)
- ☐ Choose any combination

<A> For crystal resonator test function

- E5100A-600 300MHz X'tal resonator test w/PI-network
- E5100A-618 180MHz X'tal resonator test w/PI-network

 For generic test (including ceramic resonator test, filter test) function

For an RF out port option

- E5100A-001 One RF OUT port
- E5100A-002 Two RF OUT ports, built-in power splitter
- E5100A-003 Two RF OUT ports, switched single output
- E5100A-801 Power extended one RF OUT port
- E5100A-802 Power extended Two RF OUT ports, built-in power splitter
- E5100A-803 Power extended Two RF OUT ports, switched single output

For a number of ports option

- E5100A-200 300MHz, 2 receivers, ports R and A
- E5100A-218 180MHz, 2 receivers, ports R and A
- E5100A-300 300MHz, 3 receivers, ports R, A and B
- E5100A-318 180MHz, 3 receivers, ports R, A and B
- E5100A-400 300MHz, 4 receivers, ports R, A, B and C

For a connector type option

- E5100A-701 Type-BNC 50 Ω input connector on port A
- E5100A-702 Type-BNC 50 Ω input connector ports A and B
- E5100A-703 Type-BNC 50/1 M Ω selectable input on port A
- E5100A-704 Type-BNC 50/1 M Ω selectable input on port A and B
- E5100A-705 Type-N 50 Ω input connector on port A
- E5100A-706 Type-N 50 Ω input connectors, ports A and B
- E5100A-707 Type-N 50/1 M Ω selectable input on port A
- E5100A-708 Type-N 50/1 M Ω selectable inputs, port A and B

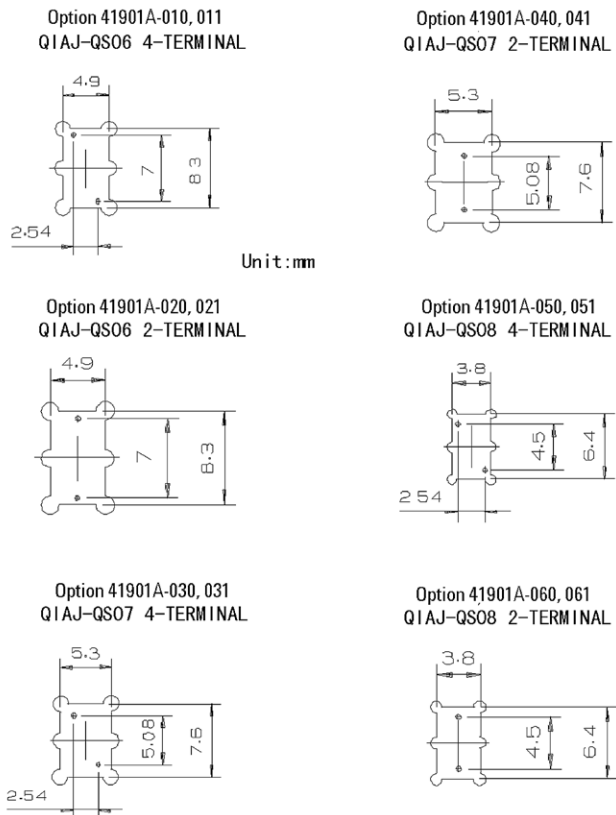


Figure 9. Applicable DUT size and contact pin position of 41901A

<C> For common functions step**For a special measurement function option**

- ☐ E5100A-022 Evaporation monitoring function (300 MHz option only)
- ☐ E5100A-023 Phase tracking function for 300 MHz ver.
- ☐ E5100A-823 Phase tracking function for 180 MHz ver.

For an I/O option

- ☐ E5100A-804 Parallel I/O standard
- ☐ E5100A-005 Parallel I/O mode A (8 bit I/O)
- ☐ E5100A-006 Parallel I/O mode B (24 bit I/O)
- ☐ E5100A-007 Opto-isolated parallel I/O (24 bit I/O)

For a frequency reference option

- ☐ E5100A-800 Standard frequency reference
- ☐ E5100A-1D5 – High stability frequency reference

For the IBASIC option

- ☐ E5100A-UKR Delete instrument BASIC

For a PC style keyboard

- ☐ E5100A-1F0 PC style keyboard –U.S. version

For a rack mount accessories

- ☐ E5100A-1CM Rackmount kit
- ☐ E5100A-1CN Handle kit
- ☐ E5100A-1CP Rackmount and handle kit

For a language of the manual¹

- ☐ E5100A-ABA U.S. – English localization
- ☐ E5100A-ABJ Japan – Japanese localization
- ☐ E5100A-0BW – Add service manual

Accessories

- ☐ 41800A Active probe
- ☐ 41802A 1 M Ω input adapter

41900A PI-network test fixture

- ☐ Option 41900A-001 – Variable CL adapter kit

41901A SMD PI-network test fixture fixed CL adapter options²

- ☐ Option 41901A-010 – Attachment kit QIAJ-QS06, 4-terminal type (fixed)
- ☐ Option 41901A-020 – Attachment kit QIAJ-QS06, 2-terminal type (fixed)
- ☐ Option 41901A-030 – Attachment kit QIAJ-QS07, 4-terminal type (fixed)
- ☐ Option 41901A-040 – Attachment kit QIAJ-QS07, 2-terminal type (fixed)
- ☐ Option 41901A-050 – Attachment kit QIAJ-QS08, 4-terminal type (fixed)
- ☐ Option 41901A-060 – Attachment kit QIAJ-QS08, 2-terminal type (fixed)

Variable CL adapter options³

- ☐ Option 41901A-011 – Attachment kit QIAJ-QS06, 4-terminal type (variable)
- ☐ Option 41901A-021 – Attachment kit QIAJ-QS06, 2-terminal type (variable)
- ☐ Option 41901A-031 – Attachment kit QIAJ-QS07, 4-terminal type (variable)
- ☐ Option 41901A-041 – Attachment kit QIAJ-QS07, 2-terminal type (variable)
- ☐ Option 41901A-051 – Attachment kit QIAJ-QS08, 4-terminal type (variable)
- ☐ Option 41901A-061 – Attachment kit QIAJ-QS08, 2-terminal type (variable)
- ☐ 87512A Transmission/reflection test kit
- ☐ 11850C 50 Ω three-way power splitter

Note: Options E5100A-701, 703, 705, and 707 are for Options E5100A-200 and 218 only. Options E5100A-702, 704, 706, and 708 are for Options E5100A-300, 318 and 400 only. Options E5100A-703, 704, 707, and 708 cannot be ordered with Option E5100A-003 or 803. Option E5100A-022 is for Options E5100A-200, 300, 400, and 600 only. Option E5100A-023 is for Options E5100A-200, 300, 400, and 600 only and can't order with Option E5100A-823. Option E5100A-823 is for Options E5100A-218, 318, and 618 only and can't order with Option E5100A-023.

1. Manual is not furnished as standard. (add)

2. These options include a contact board, 22 fixed CL boards, a device positioner and calibration standard (short and 50 Ω).

3. These options include a variable CL board and SMD capacitors. They don't include a contact board, so this option should be ordered with the correspond option from Option 41901A-010 to 41901A-060.

myKeysight**myKeysight**www.keysight.com/find/mykeysight

A personalized view into the information most relevant to you.

**www.axistandard.org**

AdvancedTCA® Extensions for Instrumentation and Test (AXIe) is an open standard that extends the AdvancedTCA for general purpose and semiconductor test. Keysight is a founding member of the AXIe consortium. ATCA®, AdvancedTCA®, and the ATCA logo are registered US trademarks of the PCI Industrial Computer Manufacturers Group.

**www.lxistandard.org**

LAN eXtensions for Instruments puts the power of Ethernet and the Web inside your test systems. Keysight is a founding member of the LXI consortium.

**www.pxisa.org**

PCI eXtensions for Instrumentation (PXI) modular instrumentation delivers a rugged, PC-based high-performance measurement and automation system.

**Three-Year Warranty**www.keysight.com/find/ThreeYearWarranty

Keysight's commitment to superior product quality and lower total cost of ownership. The only test and measurement company with three-year warranty standard on all instruments, worldwide.

**Keysight Assurance Plans**www.keysight.com/find/AssurancePlans

Up to five years of protection and no budgetary surprises to ensure your instruments are operating to specification so you can rely on accurate measurements.

**www.keysight.com/go/quality**

Keysight Technologies, Inc.
DEKRA Certified ISO 9001:2008
Quality Management System

Keysight Infolinewww.keysight.com/find/service**Keysight Infoline**

Keysight's insight to best in class information management. Free access to your Keysight equipment company reports and e-library.

Keysight Channel Partnerswww.keysight.com/find/channelpartners

Get the best of both worlds: Keysight's measurement expertise and product breadth, combined with channel partner convenience.

For more information on Keysight

Technologies' products, applications or services, please contact your local Keysight office. The complete list is available at: www.keysight.com/find/contactus

Americas

Canada	(877) 894 4414
Brazil	55 11 3351 7010
Mexico	001 800 254 2440
United States	(800) 829 4444

Asia Pacific

Australia	1 800 629 485
China	800 810 0189
Hong Kong	800 938 693
India	1 800 11 2626
Japan	0120 (421) 345
Korea	080 769 0800
Malaysia	1 800 888 848
Singapore	1 800 375 8100
Taiwan	0800 047 866
Other AP Countries	(65) 6375 8100

Europe & Middle East

Austria	0800 001122
Belgium	0800 58580
Finland	0800 523252
France	0805 980333
Germany	0800 6270999
Ireland	1800 832700
Israel	1 809 343051
Italy	800 599100
Luxembourg	+32 800 58580
Netherlands	0800 0233200
Russia	8800 5009286
Spain	800 000154
Sweden	0200 882255
Switzerland	0800 805353
	Opt. 1 (DE)
	Opt. 2 (FR)
	Opt. 3 (IT)
United Kingdom	0800 0260637

For other unlisted countries:

www.keysight.com/find/contactus

(BP-04-23-15)



Unlocking Measurement Insights

This information is subject to change without notice.

© Keysight Technologies, 2002 – 2014

Published in USA, July 31, 2014

5968-1873E

www.keysight.com